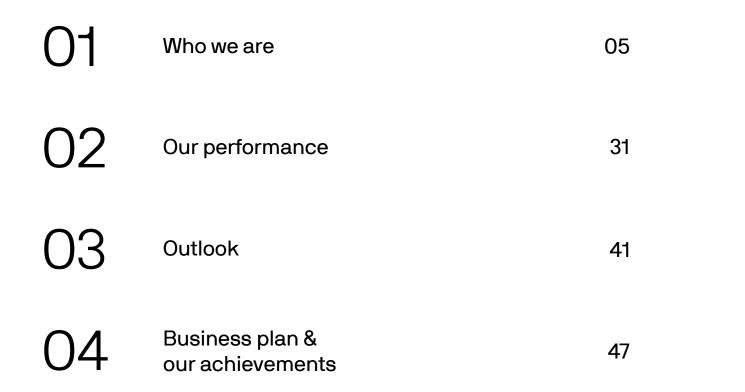
# Biesse for ESN European Conference

London 30<sup>th</sup> May 2023





### Agenda: Euronext STAR Conference



# Who we are





### This is Biesse

We are an international company that manufactures integrated lines and machines to process wood, glass, stone, plastic and composite materials and what will come next.

Founded in Italy in 1969 and listed in the Euronext STAR segment of the Italian Stock Exchange, we support the business evolution of our customers in the furniture, housing & construction, automotive and aerospace sectors.

Today, 80% of our consolidated turnover is achieved abroad by an evergrowing worldwide network with 4 manufacturing sites and 30+ showrooms reaching over 160 countries.

Thanks to our rooted competence embodied by 4,200 employees, we empower the imagination of industry-leading companies and prestigious names in Italian and international design to make the potential of any material shine. Vision

To simplify clients' manufacturing process, empowering their imagination to enhance people's everyday life.

### Mission



To provide clients with the most suitable solutions, committing our rooted competence to enable them to unleash the potential within any material.

## **Biesse heritage**

Biesse was founded in 1969 as a company dedicated to the design, manufacture and distribution of wood processing machinery. In a few years, the company became an integral part and engine of the Italian furniture industry and expanded throughout the country.

With the opening of the first foreign subsidiary, a strong internationalization process was launched that helped to establish the brand around the world.

Our history is a journey made of ambitious choices, collaborations and investment in research that have made it possible to manufacture state-of-the-art machinery.

## **Our history in milestones**

969	Biesse is founded in Pesaro, Italy, to design, manufacture and distribute wood processing machinery.	1991
983	Biesse launched on the market Rover, a numerical control wood processing centre.	2001
987	A business sector dedicated to design, manufacture, and distribute glass and stone processing machines is born.	2008
989	The internationalization process starts with the opening of the first subsidiary abroad.	2017
		2018

The HSD business unit is established to design, manufacture and distribute electromechanical components.

Biesse S.p.A. is listed on the STAR segment of the Italian Stock Exchange.

08 Opening of the first foreign manufacturing site in Bangalore, India.

7 Biesse develops and launches its own IIOT platform, making its technology 4.0 ready.

> Biesse publishes its first Sustainability Report.

2020

2021

Start of the corporate reorganization process which sees the transition from a business unit organization to a process-based organization.

Acquisition of Forvet S.p.A. Costruzione Macchine Speciali, manufacturer of special automated machines for machining glass.

Creation of the Corporate Social Responsibility department confirming the company's commitment to social responsibility issues.

2022

Launch of the company's new visual identity (one brand approach).

-1(

-1(

-1(

### **Biesse values**

International natives	The sense of belonging without borders that enhances the peculiarities of individuals.
Insightful curiosity	A constant desire for discovery, which turns into intuition.
Genuine "maestria"/mastery	The original "know-how" which comes out from a genuine tradition.
Widespread transparency	The honesty of the people, the integrity of the company.
Heartfelt commitment	The adherence to a common project, lived and strengthened on a daily basis.
Respectful sight	The care for the environment, society, people.

### The new brand architecture

Master brand



Material brands

BiesseWood DiesseStone

BiesseGlass DiesseMateria

Independent brands



HSD

### **Multi-material mastery**

The four material brands and their respective colors highlight the specifics of the business sectors in which we operate.

Biesse Wood, Biesse Glass, Biesse Stone and Biesse Materia guide the customer through the company's offering, expressing the distinctive characteristics of each business sector through the processed material.

Distinctive colors evoke the specific nature of each of the sectors and reinforce the concept of multi-materiality - an element that distinguishes Biesse from its competitors.

The shades selected are a direct reference to the materials they are inspired by: light brown for wood, light blue for glass, Verona red for stone and purple for plastics, chosen as the color that identifies a material which is not found in nature.



We design and manufacture wood processing integrated lines and machines for the furniture, window and door and building component industries. We design and manufacture glass processing integrated lines and machines for the furniture, construction and automotive industries. We design and manufacture stone processing integrated lines and machines for the stone, furniture and building industries. We design and manufacture solutions for the processing of technological, packaging, construction and visual communication materials.

### **Biesse & HSD**

We operate through 2 Cash Generating Unit:



Biesse operates in material-processing machinery manufacturing. We hold multi-material competencies and harmonize them for an all-round perspective.

Biesse designs, manufactures and distributes integrated lines and machines to process wood, glass, stone, plastic and composite materials and what will come next, by providing adaptive solutions and always-on assistance.



HSD operates in the mechatronics segment for industrial automations providing core components for material-processing machinery.

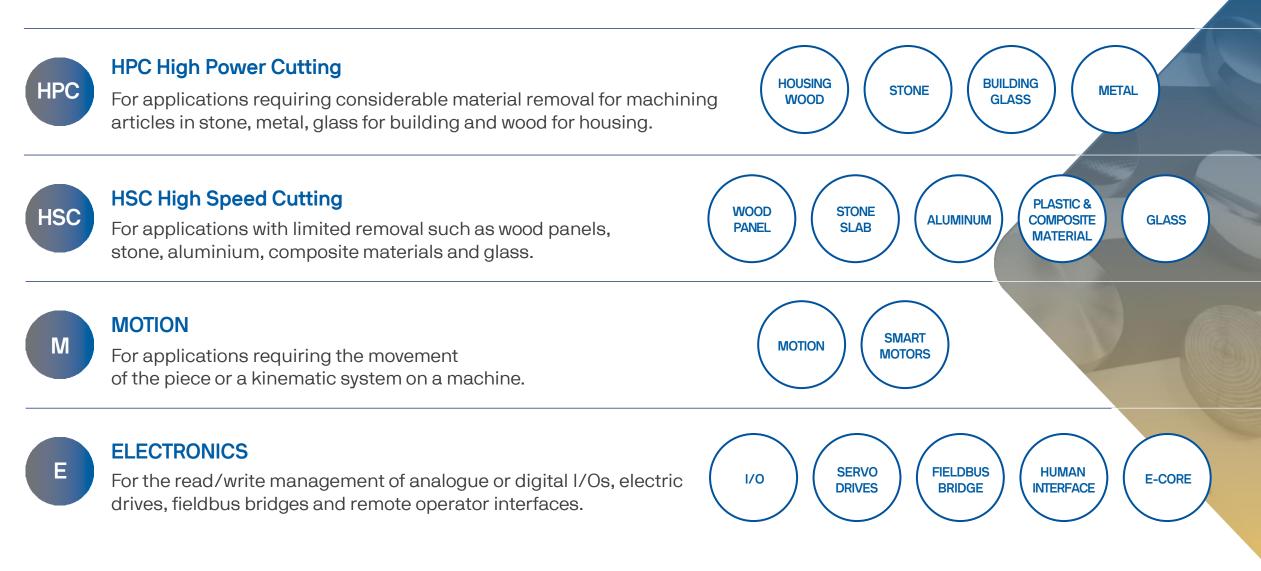
HSD Mechatronics designs, produces and sells components that combine mechanics and electronics: electrospindles, 2-axis milling heads and technologically advanced components for machining metal, alloys, composite materials and wood.

### **Biesse: wide-ranging solutions**



Engineering solutions	We build engineering solutions, from design to manufacturing, implementation, installation and maintenance.
Integrated lines	We build fully automated and integrated lines that combine several technologies for material processing and logistics.
Machines	We design, manufacture and distribute a full range of machinery and technologies for processing wood, glass, stone and composite materials.
After-sales & Parts	We provide professional after-sales services and parts to support the efficiency and productivity of installed machinery.
Tooling	We design, manufacture and distribute a complete range of tools for working with glass, natural and synthetic stone and ceramics.

## HSD: solutions for every application



### HSD: solutions for every material



### METAL

Specific solutions for machining metals and alloys, including 1-and 2-axis milling heads and single-sided or double-sided rotary tables, as well as a wide selection of electrospindles offering a varied range of power levels and rotation speeds.



WOOD

With over 30 years' experience, HSD is an established leader in its sector, producing electrospindles with automatic or manual tool change, C axes, bi-rotary heads, boring heads, multifunction units and aggregates dedicated to the machining of wood.



### **COMPOSITE**

High-quality products based on a careful survey of the market and an in-depth understanding of the needs of companies that work with composite materials.

Technologies able to satisfy all the needs of the market and all the glass machining processes.



### **STONE**

**GLASS** 

Technologically advanced components for machining natural and synthetic stone.



### Clients



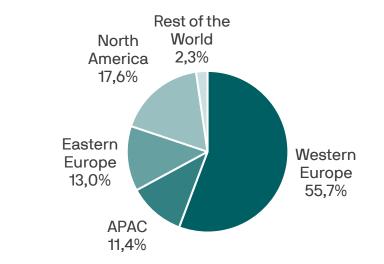
# Some of our prestigious customers:

Cosentino Group Fiam Gruppo Lube Herman Miller lkea Jeldwen Lago Marmi Fontanelli Nobia Oppein Rimadesio Saint-Gobain Saltoki Tivitec Veneta Cucine Wren Yatchline 1618

### Markets

% on Total Q1 2023

Revenues by Geographical Area 2019 – Q1 2023 (€/mln – Incidence on Total)



- Consistent revenues increase in Western Europe continuing growth path after Covid-19 recovery
- Limited impact of Russia/Ukraine conflict on Revenues in the Eastern Europe Area
- Asia & Oceania partially impacted by lockdown in China



Incidence of After-sale and Parts on Revenues in 2022

In€m	2019		2020	)	2021		2022	1	Q1202	3	Q12022	Q12023	Q1 2023 vs Q12022
	Value	%	Value	Value	%								
Western Europe	333,0	<b>47,2</b> %	288,8	<b>49,9</b> %	381,9	51,5%	431,1	<b>52,4</b> %	116,7	55,7%	102,4	116,7	<b>14,0</b> %
Asia & Oceania	105,9	15,0%	69,3	<b>12,0</b> %	95,9	<b>12,9</b> %	100,3	<b>12,2</b> %	23,8	11,4%	24,7	23,8	<b>-3,8</b> %
Eastern Europe	89,2	<b>12,6</b> %	94,4	<b>16,3</b> %	119,9	<b>16,1</b> %	113,1	13,8%	27,3	13,1%	27,3	27,3	0,2%
North America	150,6	21,3%	109,1	<b>18,8</b> %	122,4	<b>16,5</b> %	157,3	<b>19,1</b> %	36,8	<b>17,6</b> %	36,0	36,8	<b>2,3</b> %
Rest of the World	27,1	<b>3,8</b> %	17,3	<b>3,0</b> %	22,1	<b>3,0</b> %	20,6	<b>2,5</b> %	4,8	<b>2,3</b> %	6,2	4,8	-21,6%
Total	705,9	100%	578,8	100%	742,2	100%	822,4	100%	209,5	100%	196,6	209,5	<b>6,6</b> %

### **International natives**

455

160+ countries

30+

showrooms

77%

revenues outside of Italy

### 100,000+

customers since today (Biesse & HSD)

Italy U.S.A Canada Brazil Portugal Spain France UK Germany Switzerland Turkey UAE Russia India Malaysia China Japan Australia New Zealand



Manufacturing Campus

More than **6,000** 

solutions produced in 2022

21%

Bangalore site

employees located in APAC

### 4,200

total employees including temporary workers

### 72%

employees located in Europe\_\_\_\_\_

### 7%

employees located in North & South America 1

Pesaro site

Gradara Plant


North Italy

site

### Planning for a more sustainable future

The success of Biesse is also the result of the ability to recognize and evaluate its environmental and social impacts, to establish new collaborations, to involve employees and to build relationships of trust, honesty and integrity with customers and suppliers.

Sustainability, therefore, stands at the base of every choice, in order to ensure the company's longterm growth and success.





### Economical sustainability in a nutshell

- 95% of purchases from local suppliers, as far as manufacturing plants in ltaly and India are concerned
- 5 manufacturing plants for Biesse S.p.A., 2 manufacturing sites for Biesse Manufacturing Co Pvt Ltd and 1 manufacturing site for HSD S.p.A. awarded ISO 9001:2015 certification

### Environmental sustainability in a nutshell

- 100% of electricity purchased from renewable sources with guarantees of origin for the Group's Italian companies (excluding Forvet)
- 16,500 m2 of photovoltaic panels installed
- Environmental management system of HSD S.p.A. and Biesse S.p.A. certified according to UNI ISO 14001:2015 standards


- Use of cobalt-free powders in Diamut products
- 787 tonnes of CO2 avoided by using photovoltaic panels
- 93% of waste products are non-hazardous.
- In 2022, Biesse purchased Guarantee of Origin certificates with the aim of reducing the corresponding CO2 emissions (5,093 tons of CO2)<sup>1</sup>

## Planning for a more sustainable future

### Social sustainability in a nutshell

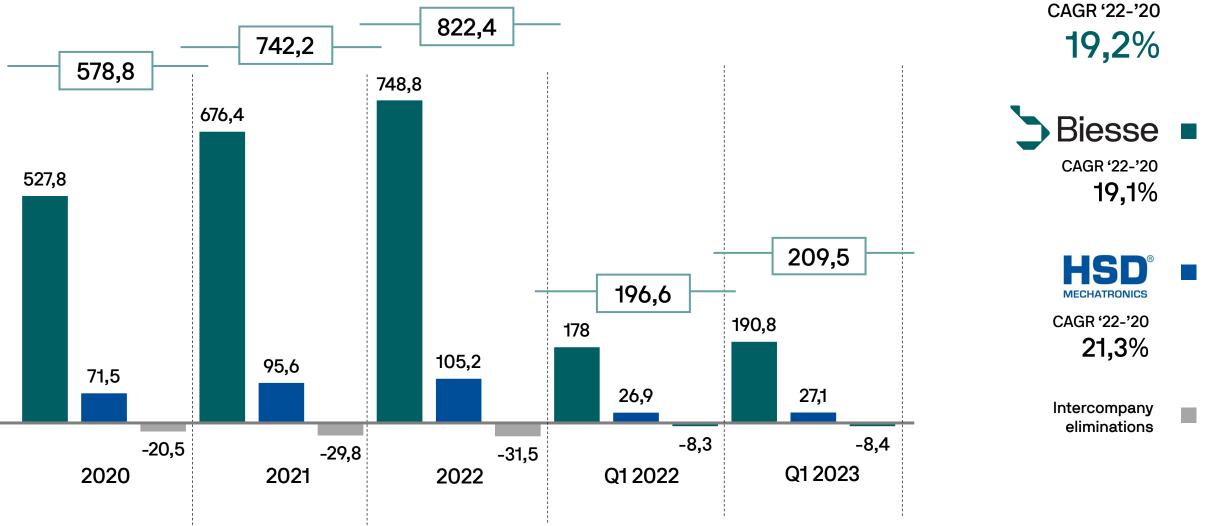
- 96% of employees have permanent contracts
- Over 10,000 hours of health and safety training for employees
- Workplace safety management system of Biesse S.p.A. certified according to UNI ISO 45001:2018 standard
- Supplementary contract for smart working (Italy)

- More than 1,500 persons have worked in Biesse Group for more than 10 years
- Support for social, cultural, artistic and sports initiatives in the community
- Biesse Manufacturing India has carried out several educational projects supporting children and teenagers



### Strong recovery after Covid-19 A(GG)

Revenues by CGU and eliminations – 2020 Restated – Q1 2023 (€/mln)



## **Company snapshot**

	Solutions	Customers	Performance highlights	Market positioning
Biesse	<ul> <li>Engineering solutions: turnkey projects for complete factories</li> <li>Automated production lines</li> <li>Stand alone machines</li> <li>After-sales support: services (digital &amp; physical) &amp; spare parts</li> <li>Tooling</li> </ul>	<ul> <li>Furniture</li> <li>Housing &amp; Construction</li> <li>Automotive</li> <li>Aerospace</li> </ul>	<b>Revenues*</b> ~ 748,8 €/mln (+10,7% vs previous year)	<ul> <li>Among market leaders in woodworking &amp; glassworking</li> <li>Fast growing player in composite &amp; adv. materials</li> </ul>
<b>HSD</b> <sup>®</sup> MECHATRONICS	<ul> <li>Standard and Custom mechatronics products for</li> <li>High Speed Cutting (electrospindles, 2-axis heads)</li> <li>High Power Cutting (electrospindles, 2-axis heads)</li> <li>Motions (e. g. smart motors)</li> <li>Electronics</li> </ul>	Machine tools builder for several material-working: – Metal & aluminum – Wood – Glass – Composite & advanced materials – Stone	Revenues* ~ 105,2 €/mln (+10% vs previous year)	<ul> <li>Among market leaders in high- speed cutting (especially wood)</li> <li>Fast growing player in high power cutting (metal)</li> </ul>

### Our response to environment stress

1 Inflation & prices	<ul> <li>Record in 2022 for revenues</li> <li>Solid backlog and solid pipeline, despite lower incoming order expected for 2023 (machines)</li> <li>Prices increased to offset energy costs and other production costs increases</li> <li>Energy-saving action plan activated according to the sustainability journey</li> </ul>
2 Italian government incentives	<ul> <li>In 2022 and 2021 the Italian Government provided several tax incentives for the purchase of capital goods (including Biesse's solutions)</li> <li>During the past couple of years we experienced an unprecedented growth in Italian Market</li> <li>In the next years we expect a moderate growth compared to the average of previous years (without outlier years)</li> </ul>
3 Ukraine/Russia conflict	<ul> <li>Low commercial exposure to both markets (~3% of 2021 revenues)</li> <li>No direct distribution in Ukraine, no production in Russia (only sales and service)</li> </ul>
4 Material cost	<ul> <li>Low exposure to raw materials, mainly source pre-assembled parts and components</li> <li>Highly resilient supplier network (locally and globally)</li> <li>Set-up of new sourcing &amp; procurement strategy to secure lead time and sourcing costs</li> </ul>
5 Supply chain	<ul> <li>Global project to strengthen relationships with main logistic providers</li> <li>Set-up of new logistic strategy with several local distribution hubs</li> </ul>

## The One-Company project...

### 2020 - 2021

### **0** 000

### Focus on organization

In 2020 we launched an organization redesign project: the **One Company** project.

The project's main objectives were:

- Make Biesse more flexible and reactive, capable of responding promptly to external stress conditions
- Simplify internal processes to speed up business decisions
- Place Customer needs more and more at the center of business decisions.

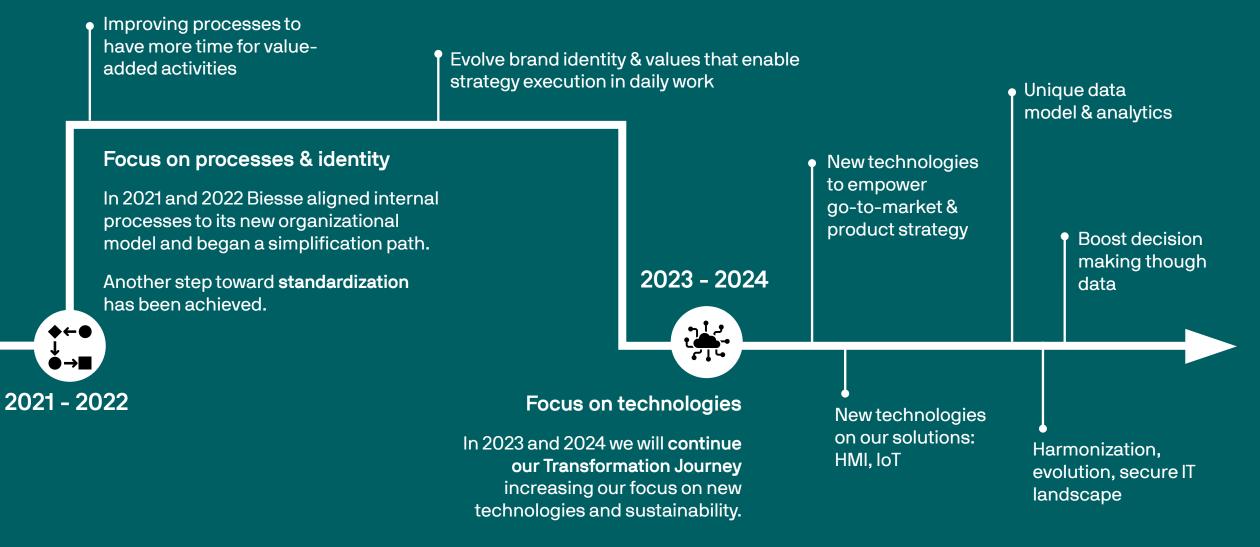
New strategic plan (2021-2023) to redefine Biesse's positioning

From 4 business units to One-Company to become more flexible and reactive

> New responsibilities and standards ensuring compliance and effective risk management also in response to the external environment

### ...a new journey

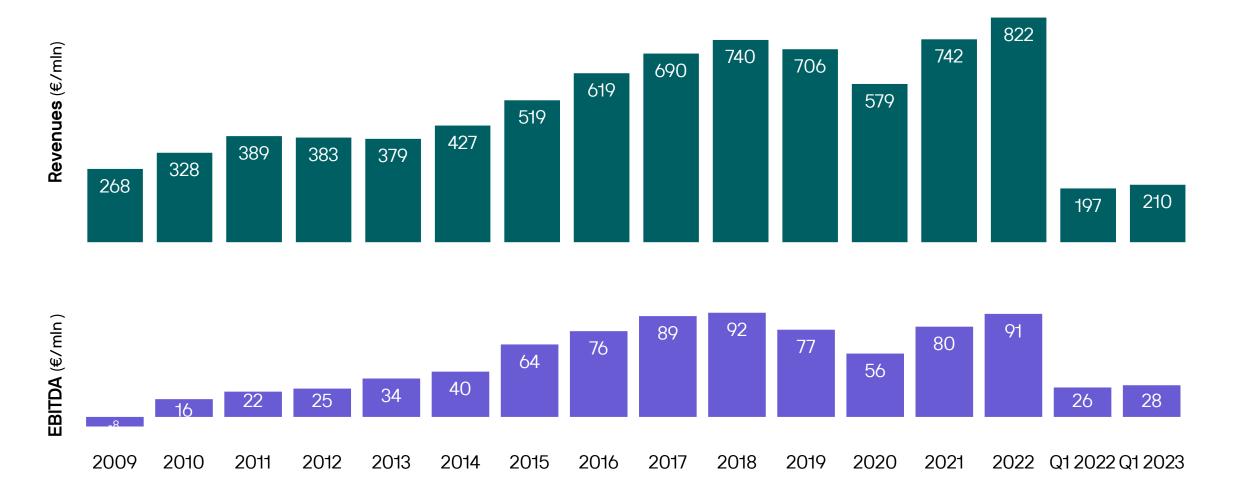




# Our performance



### A solid growth path continues



### Financial Highlights: 2019-Q12023



- In Q1 2023 we achieved our record quarterly performance in revenues (+12.9 €/mln vs Q1 2022).
- In 2021 and 2022 we outperformed Order Intake vs prior years. In Q1 2023 we recorded a decrease as foreseen in our budget.
- In Q1 2023 we confirmed our best EBITDA performance (improving profitability quality) achieved in 2022.
- From 2019 to 2022 we improved our cash generation performance, which increased by more than 135 €/mln after dividends payment. Q1 2023 maintained the net financial position at the same level of end 2022.

### Financial highlights: P&L – Balance Sheet

ln€m	2019	2020	2021	2022	Q12022	Q12023	Change vs Previous Quarter (%) Q1 2023 vs Q1 2022
Revenue from sales and services	705,9	578,8	742,2	822,4	196,6	209,5	+6,6%
Normalised Added Value	297,8	247,2	312,1	342,0	87,4	89,9	+2,9%
% on Revenues	<b>42,2</b> %	<b>42,</b> 7%	<b>42,0</b> %	<b>41,6</b> %	44,5%	<b>42,9</b> %	
EBITDA adjusted <sup>(1)</sup>	76,7	56,0	79,7	90,6	26,1	28,0	+7,3%
% on Revenues	10,9%	<b>9,</b> 7%	<b>10,</b> 7%	11,0%	13,3%	13,4%	
EBIT adjusted <sup>(1)</sup>	39,6	7,0	34,1	47,6	15,1	16,5	+9,3%
% on Revenues	<b>5,6</b> %	1,2%	<b>4,6</b> %	<b>5,8</b> %	7,7%	7 <b>,9</b> %	
EBIT	29,6	6,2	45,7	50,8	15,1	18,4	+21,9%
Profit/Loss for the period	13,0	2,5	34,2	30,3	9,8	12,3	+25,5%
% on Revenues	1,8%	0,4%	4,6%	3,7%	5,0%	5,9%	
Net Invested capital <sup>(1)</sup>	237,3	165,3	124,6	144,1	151,0	164,6	

Equity	218,7	214,8	249,2	260,8	258,6	2/1,9
Net Financial Position <sup>(1)</sup>	(18,6)	49,5	124,6	116,6	107,7	107,3

(1) Adjustment & Balance Sheet KPI calculation criteria presented in the Financial Report on www.biessegroup.com | Investor Relations - Financial

### **Profit & Loss**

In€m	2019	2020	2021	2022	Q12022	Q12023	Q12023 vs Q12022
Revenues from sales & services	705,9	578,8	742,2	822,4	196,6	209,5	+6,6%
Change in inventories & other revenues	7,1	(5,1)	28,4	39,2	18,9	2,7	-86,0%
Value of Production	712,9	573,6	770,6	861,6	215,5	212,2	-1,6%
% on Revenues	101,0%	<b>99,1</b> %	103,8%	104,8%	109,6%	101,3%	
Raw materials, supplies and goods	(286,4)	(234,3)	(333,6)	(363,4)	(94,6)	(86,6)	-8,5%
Personnel expenses	(221,1)	(191,2)	(232,4)	(251,4)	(61,3)	(62,0)	+1,1%
Other operating costs	(128,7)	(92,1)	(125,0)	(156,3)	(33,6)	(35,7)	<b>+6,3</b> %
EBITDA adjusted <sup>(1)</sup>	76,7	56,0	79,7	90,6	26,1	28,0	+7,2%
% on Revenues	10,9%	<b>9,7</b> %	10,7%	11,0%	13,3%	13,3%	
D&A	(37,2)	(49,0)	(45,6)	(43,0)	(8,0)	(7,8)	-2,3%
Provisions	(3,3)	(15,6)	(12,4)	(10,5)	(3,0)	(3,7)	+24,8%
EBIT adjusted <sup>(1)</sup>	39,6	7,0	34,1	47,6	15,1	16,5	+8,7%
% on Revenues	<b>5,6</b> %	1,2%	4,6%	<b>5,8</b> %	7,7%	7 <b>,9</b> %	
Non recurring-items	(9,9)	(0,8)	11,7	3,2	(0,0)	1,9	
EBIT	29,6	6,2	45,7	50,8	15,1	18,4	+21,5%
% on Revenues	<b>4,2</b> %	1,1%	<b>6,2</b> %	<b>6,2</b> %	7,7%	<b>8,8</b> %	
Financial income & expenses, FX	(6,1)	(3,0)	(5,2)	(9,1)	(1,8)	(0,9)	-49,4%
ncome taxes	(10,5)	(0,8)	(6,3)	(11,3)	(3,6)	(5,2)	+43,3%
Profit/Loss for the period	13,0	2,4	34,2	30,3	9,8	12,3	+26,4%
% on Revenues	1,8%	0,4%	4,6%	3,7%	5,0%	<b>5,9</b> %	

### **Balance Sheet**

In€m	2019	2020	2021	2022	Q12022	Q12023	Q12023 vs Q1202
Intangible assets	83,2	73,4	98,0	88,2	95,9	88,4	-7,8%
Property, Plant, Equipment	139,7	125,1	117,2	117,7	115,8	114,1	-1,4%
Financial Assets	2,6	3,3	4,4	4,6	4,7	3,5	-26,1%
Non current assets	225,6	201,8	219,6	210,5	216,4	206,0	-4,8%
% on Revenues	32,0%	<b>34,9</b> %	<b>29,6</b> %	<b>25,6</b> %	<b>110,1</b> %	<b>98,3</b> %	
nventories	155,5	129,8	179,4	215,6	205,2	218,1	6,3%
Trade receivables	117,0	102,9	126,0	112,5	136,8	118,7	-13,2%
Trade payables	(132,7)	(132,8)	(186,7)	(182,0)	(183,5)	(178,4)	-2,8%
Contract Liabilities	(67,5)	(72,2)	(127,1)	(138,2)	(137,7)	(122,4)	-11,1%
Non operating working Capital	72,3	27,7	(8,4)	7,9	20,8	36,0	72,7%
% on Revenues	10,2%	4,8%	-1,1%	1,0%	10,6%	17,2%	
Other Assets & Liabilities	(60,6)	(64,2)	(86,6)	(74,2)	(86,2)	(77,4)	-10,2%
Net Invested Capital	237,3	165,3	124,6	144,1	151,0	164,6	9,0%
% on Revenues	<b>33,6</b> %	<b>28,6</b> %	<b>16,8</b> %	17,5%	<b>76,8</b> %	<b>78,6</b> %	
Equity	(218,7)	(214,8)	(249,2)	(260,8)	(258,7)	(271,9)	5,1%
Net Financial Position	(18,6)	49,5	124,6	116,6	107,7	107,3	-0,3%
Fotal Source & funding	(237,3)	(165,3)	(124,6)	(144,2)	(151,0)	(164,6)	9,0%

### Net Working Capital & Net Financial Position 5

Amounts in €m	DEC 2019	DEC 2020	DEC 2021	DEC 2022	Q1 2022	Q1 2023
Fixed Assets	225,6	201,8	219,6	210,5	216,4	206,0
Inventory	155,5	129,8	179,4	215,6	205,2	218,1
Trade receivables	117,0	102,9	126,0	112,5	136,8	118,7
Trade payables	(132,7)	(132,8)	(186,7)	(182,0)	(183,5)	(178,4)
Advance payments	(67,5)	(72,2)	(127,1)	(138,2)	(137,7)	(122,4)
Net Working Capital	72,3	27,7	(8,4)	7,9	20,8	36,0
Other activities/liabilities (Net)	(60,6)	(64,2)	(86,6)	(74,2)	(86,2)	(77,4)
Net Capital Employed	237,3	165,3	124,6	144,1	151,0	164,6
Equity	218,7	214,8	249,2	260,8	258,7	271,9
Net Financial Position	18,6	(49,5)	(124,6)	(116,6)	(107,7)	(107,3)
Total Sources of Funding	237,3	165,3	124,6	144,1	151,0	164,6

### People distribution (without temporary workers)

	2012	2013	2014	2015	2016	2017	2018	2019	2020	2021	2022	Q12022	Q12023
ITALY	1.646	1.547	1.605	1.780	2.009	2.176	2.483	2.418	2.383	2.345	2.257	2.311	2.265
% of total people	<b>59</b> %	<b>57</b> %	<b>56</b> %	<b>56</b> %	<b>56</b> %	<b>56</b> %	<b>59</b> %	<b>62</b> %	<b>63</b> %	<b>61</b> %	<b>62</b> %	<b>61</b> %	61%
OUTSIDE ITALY	1.136	1.148	1.276	1.396	1.609	1.670	1.744	1.509	1.380	1.483	1.410	1.455	1.421
% of total people	<b>41</b> %	43%	44%	44%	44%	44%	<b>41</b> %	38%	37%	<b>39</b> %	<b>38</b> %	39%	<b>39</b> %
TOTAL	2.782	2.695	2.881	3.176	3.618	3.846	4.227	3.927	3.763	3.828	3.667	3.766	3.686
	2012	2013	2014	2015	2016	2017	2018	2019	2020	2021	2022	Q12022	Q12023
Production	1.264	1.175	1.201	1.335	1.482	1.494	1.621	1.386	1.324	1.368	1.231	1.340	1.263
% of total people	<b>45</b> %	44%	<b>42</b> %	<b>42</b> %	<b>41</b> %	<b>39</b> %	38%	35%	35%	<b>36</b> %	<b>34</b> %	36%	34%
Other Departments	1.518	1.520	1.680	1.841	2.136	2.352	2.606	2.541	2.439	2.460	2.436	2.426	2.423
% of total people	55%	<b>56</b> %	<b>58</b> %	<b>58</b> %	<b>59</b> %	<b>61</b> %	<b>62</b> %	<b>65</b> %	<b>65</b> %	<b>64</b> %	<b>66</b> %	<b>64</b> %	<b>66</b> %

One Company Project re-organization

### Stock performance & consensus

-BSS.MI -.FTMIB -.FTSTAR



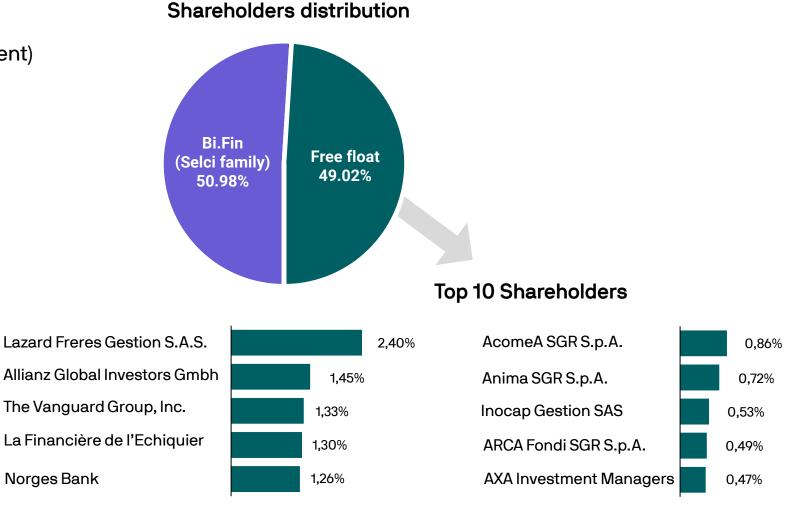


Biesse for Euronext STAR Conference

### **Shareholder Distribution**

#### **Biesse Board of Directors**

- Giancarlo Selci (Founder President)
- Roberto Selci (C.E.O.)
- Massimo Potenza (Co-C.E.O.)
- Alessandra Baronciani
- Rossella Schiavini
- Federica Ricceri
- Ferruccio Borsani



#### Source: Reuters

Biesse - Renovation is an extraordinary journey

### Outlook





### Trends impacting our market

#### **KEYWORDS**



Re-designing our business portfolio adding new capabilities and product offering in higher-growth segments.

Renovate our approach to products and services increasing the focus on integrated solutions (as opposed to stand-alone products), with integrated hardware, software, and service offering.



Machinery companies will focus on their highest margin client segments with tailored offerings and solutions frequently codesigned with clients.

As a consequence, machinery companies are modernizing their go-to-market strategies, making them more systematic and guided by data.



Machinery companies are evolving their organizational models, de-powering the role of the center.

Many leading companies are decentralizing to BU or Regions while the HQ plays more of a lean, supporting role.

#### Hyperautomation

Electrical and control automation engineers to harness all the data and better understand machine behavior and performance to build the next generation of faster, more productive machines.

#### **Smart machines**

Industrial component suppliers are embracing IIoT (Industrial Internet of Things), and machinery manufacturers are learning how to take advantage of the massive amounts of data their machines generate.

#### Sustainability

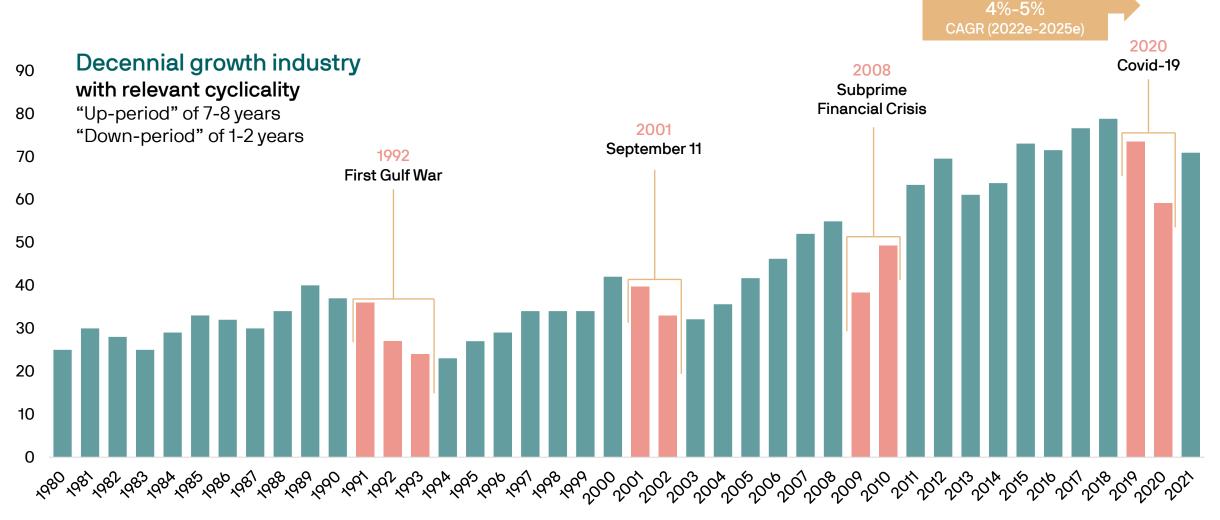
Sustainability is becoming a commercial differentiator as products and services evolve. Machinery companies have the opportunity to not only improve the sustainability of their operating model, but also to play a strategic role in supporting customers to achieve their sustainability targets.

#### Industrial Consumerism: consumer-driven customization

Consumers' preferences are constantly changing, but the current change is focused on personalized or customized products. Companies need to design and build new machines capable of supporting a wider variety of product mixes and more rapid and frequent changeovers.

### The machine tools market

Machine tools market production 1980 – 2021 (€/bln)



Source: KPMG elaboration on Machine Tool Builders' Association (VDW), CECIMO & Oxford Economics - Market Forecast

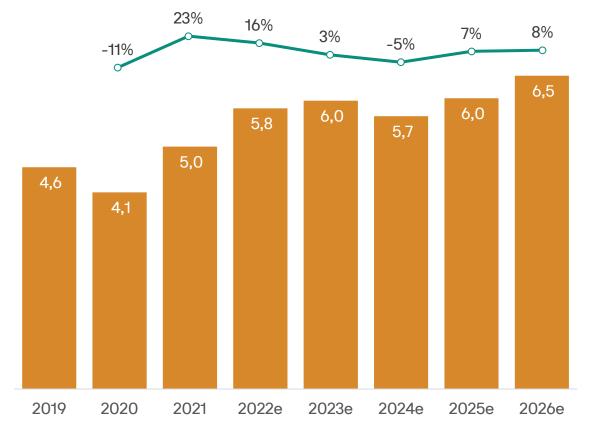
Biesse for Euronext STAR Conference

Expected growth

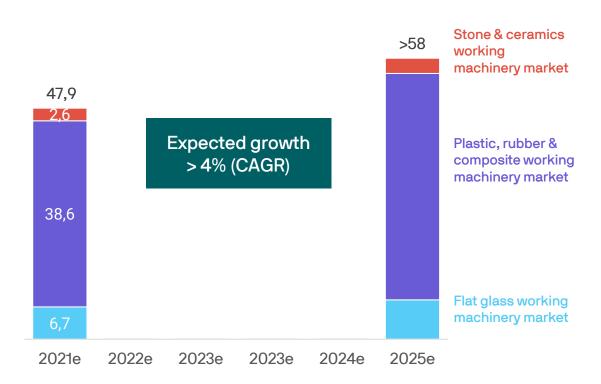
### Woodworking – other materials working market

Woodworking machinery market 2019 – 2026e (€/bln, year on year variation) – excluding services & after-sales

Flat glass, plastic, rubber & composite, stone & ceramics working machinery market 2021e – 2025e (€/bln) – excluding services & after-sales

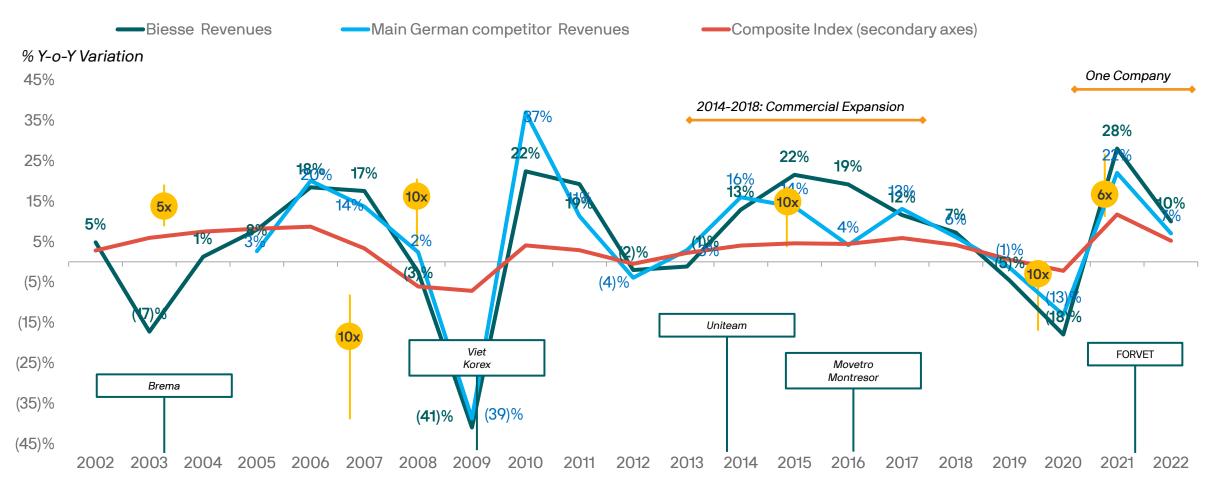


Source: KPMG elaboration, CSIL, regional market expectation, competitor information | e = expected



Source: EUROMAP Press Conference, Assomarmomacchine, Biesse elaboration on GIMAV considering VDW data. Forecast based on CECIMO estimation for 2025 (Machine Tools Market overall expectations) information | e = expected

### **Composite index & Biesse performance**



#### Source: Biesse Elaboration - composite Index:

Macro-Economic Index: Real GDP, Real Gross Fixed Investments, Real Private Consumption. Market Index: Wood Product Consumption, Glass Product Consumption, Rubber & Plastic product consumption, Store product consumption, Indoor Living, Indoor Forniture, Outdoor Forniture, Housing & Construction, Aircafts and spacecrafts, Motor Vehicles parts

# Business plan & our achievements





### Business Plan 2021-2023

In 2021, Biesse presented the 2021-2023 Strategic Plan. Biesse's strategy is focused on four main directives.

#### Empower offering & go-to-market

- Strengthen product portfolio
- Accelerate **services** growth
- Focused commercial development
- Strengthen brand positioning

#### Enhance digital manufacturing

- **HSD** & Digital plant
- ▲ Industrial IoT & HMI

#### Ensure sustainable growth

- Integrated Global Supply Chain 🔺
- Corporate Social Responsibility journey 🔺
  - Inspire people 🔺
  - Finance evolution

#### Enable future development

- One Company model fully operational
- Explore additional growth opportunities

### The One Company journey: what's next

#### From globalization to regionalization

After 20 years of globalization predominance, the world is experiencing a geopolitical and economic reorganization in macro-regions.

In the next years we will empower our regional organization to boost our proximity to clients and ensure further business growth.

#### The technological innovation path

Technological evolution will be essential for Biesse in coming years.

We want to significantly evolve the technology around us to foster our product innovation, improve products and services performance and optimize our processes.

#### Biesse: the power of our identity.


In 2022 we began an extraordinary journey evolving our brand and our identity. We defined our vision, mission and values, ensuring that they are accurately reflected in our real identity, communication and offering proposition.

In the coming years we will assert our unique value proposition for continued success in a dynamic and rapidly evolving business landscape.

### Forvet & additional growth opportunities

In the last part of 2021, we completed the acquisition of Forvet. The acquisition's aim was to complete the range of glass processing machines with complementary industrial solutions that are perfectly integrated with our technologies.

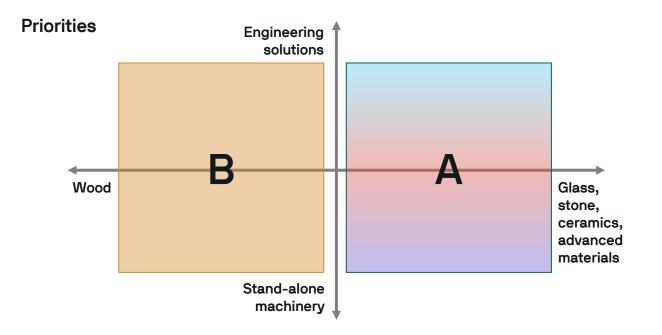
Forvet offers technologically advanced modular lines and automated systems capable of guaranteeing high levels of productivity and flexibility.



The machinery industry is undergoing a process of consolidation through M&A, conducted mainly by market leaders.

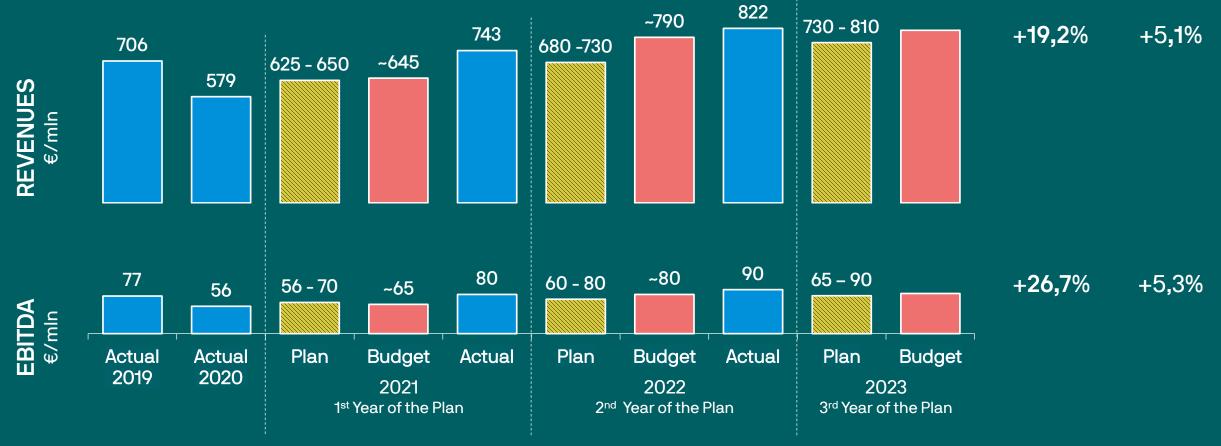
In the next years we will adopt a clearly defined approach to evaluation and, eventually, execution of potential Merger and Acquisition transactions.

The main driver for potential future M&A activities will be the product portfolio extension and market share increase.



## Performance on track: growing in revenues & EBITDA

Revenues and EBITDA: Actual, Plan (Range) & Budget 2019 – 2022 (€/mln)



CAGR

'22-'20:

CAGR

**'22-'19:** 

### Disclaimer

This presentation has been prepared independently by Biesse S.p.A. and can be used only during meetings with investors and financial analysts. It's solely for information purposes and it may contain statements regarding future financial performances and Company's expectations

Biesse is not responsible for the content processed by third parties and content indicated in this Document. No liability is accepted by or on behalf of Biesse for any errors, omissions or inaccuracies contained in this presentation.

Any forward looking statements are not guarantees of future performances and is related only of the date of this document. They are based on the Group's current state of knowledge, future expectations and projections about the future events. By their nature they are subject to inherent risks and uncertainties.

Further information concerning the Group results, including factors that could materially affect the Company itself (i.e. IFRS) will be included and detailed in the Financial Statement of the Group.

For further details on the Biesse S.p.A. reference should be made to publicly available information. including the Quarterly Reports, the Half Annual Report, the Annual Reports and the Three Years Business Plan.

Any reference to past performance of the Biesse S.p.A. shall not be taken as an indication of future performance.

This document does not constitute an offer or invitation to purchase or subscribe for any shares and no part of it shall form the basis of or be relied upon in connection with any contract or commitment whatsoever.

No action should be taken or omitted based on the informations contained in this Document. Biesse accepts no liability for the results of any action taken on the basis of the informations contained in this Document.

By attending the presentation you agree to be bound by the foregoing terms.

The User is not granted any license or right of use and therefore is not allowed to record such content – in whole or in part- on any type of media, reproduce, copy, publish and use them for any purpose without prior written permission.



